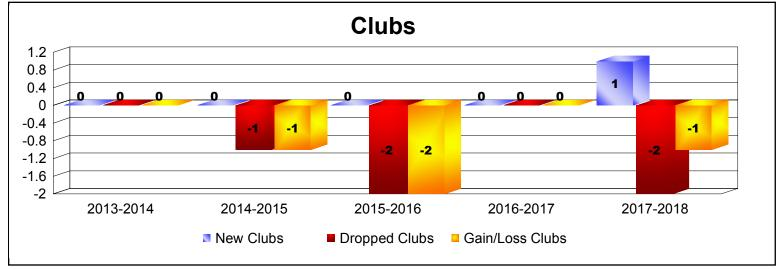
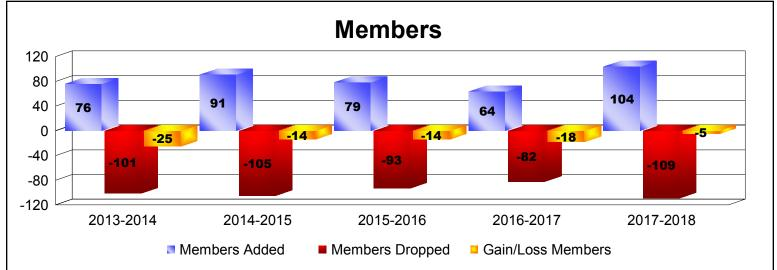
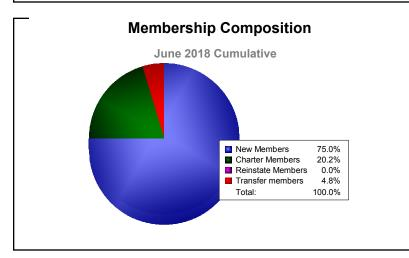
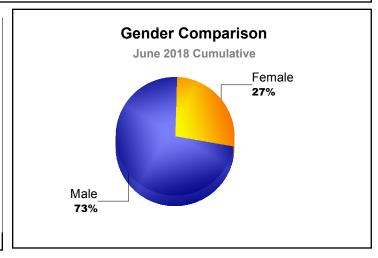
District 38 I As of June 2018 Cumulative

Year	New Clubs	Dropped Clubs	Gain/ Loss Clubs	New Members	Charter Members	Reinstate Members	Transfer Members	Total Member Added	Total Members Dropped	Gain/ Loss Members
2013-2014	0	0	0	71	1	2	2	76	-101	-25
2014-2015	0	-1	-1	83	2	2	4	91	-105	-14
2015-2016	0	-2	-2	73	0	1	5	79	-93	-14
2016-2017	0	0	0	60	0	1	3	64	-82	-18
2017-2018	1	-2	-1	78	21	0	5	104	-109	-5
Average	0	-1	-1	73	5	1	4	83	-98	-15









MBR0065 Page 1 of 1 8/27/2018 9:27:26AM